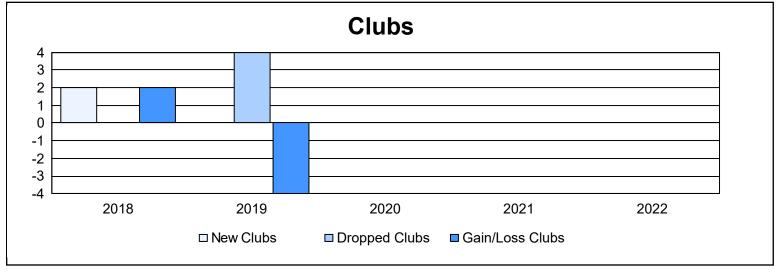
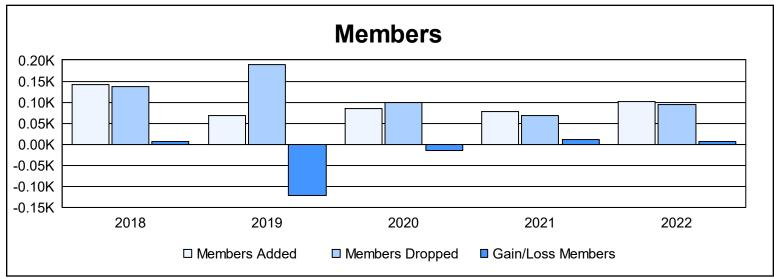
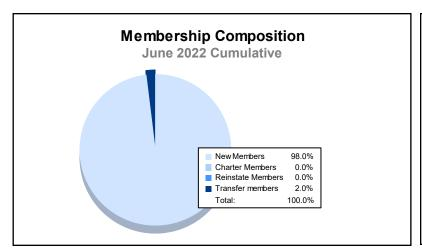
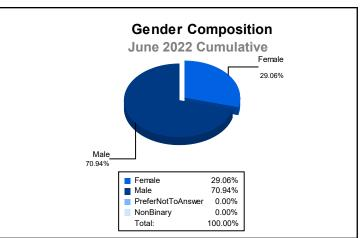
District 14 N As of June 2022 Cumulative

| Year | New Clubs | Dropped Clubs | Gain/ Loss Clubs | New Members | Charter Members | Reinstate Members | Transfer Members | Total Member Added | Total Members Dropped | Gain/ Loss Members |
|-----------|--------------|------------------|------------------------|----------------|--------------------|----------------------|---------------------|--------------------------|-----------------------------|--------------------------|
| 2017-2018 | 2 | 0 | 2 | 89 | 42 | 4 | 7 | 142 | 136 | 6 |
| 2018-2019 | 0 | 4 | -4 | 56 | 0 | 3 | 8 | 67 | 189 | -122 |
| 2019-2020 | 0 | 0 | 0 | 63 | 0 | 4 | 18 | 85 | 99 | -14 |
| 2020-2021 | 0 | 0 | 0 | 71 | 0 | 2 | 5 | 78 | 68 | 10 |
| 2021-2022 | 0 | 0 | 0 | 100 | 0 | 0 | 2 | 102 | 95 | 7 |
| Average | 0 | 1 | 0 | 76 | 8 | 3 | 8 | 95 | 117 | -23 |









MBR0065 Page 2 of 2 11/17/2022 4:29:59PM